

Surendra Shrestha email: surendra@ioe.edu.np

#### **Education:**

- Post Doctorate (Graphene Technology), UPM, Spain
- PhD (Major: Nanoscience), Sun Moon University, S. Korea



• M.Sc. Engg. (Telecommunication), Tashkent Electro-Technical Institute of Communication, Uzbekistan

#### **PROFESSIONAL EXPERIENCE:**

- **Program Coordinator,** MSc in Information & Communication Engg., Department of Electronics and Computer Engineering, Pulchowk Campus, IoE
- Reader, Department of Electronics and Computer Engineering, Pulchowk Campus, Institute of Engineering, Pulchowk, Lalitpur, Nepal

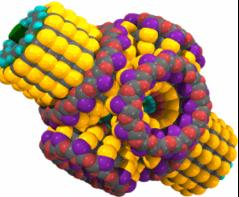


## What is

nanotechnology

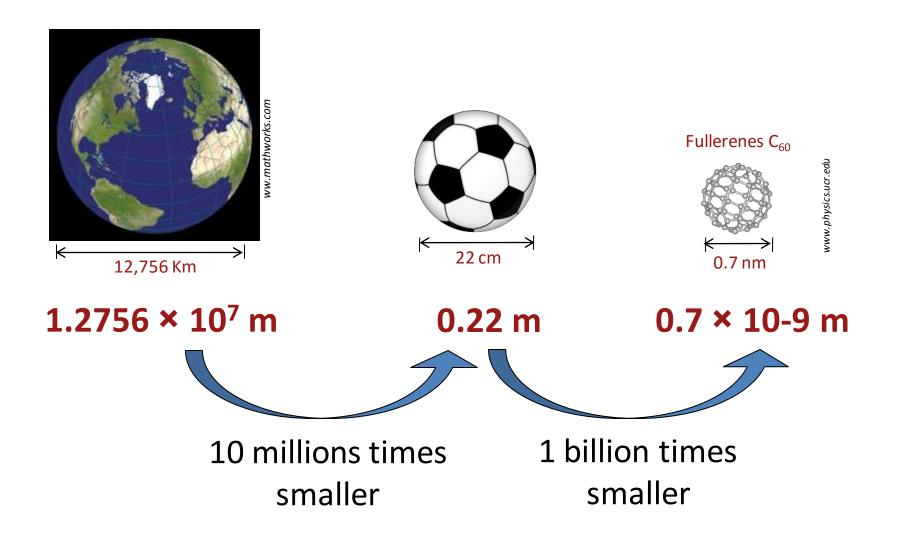
NNOVATION OPPORTUNITY COMMERCIBLIZATIO

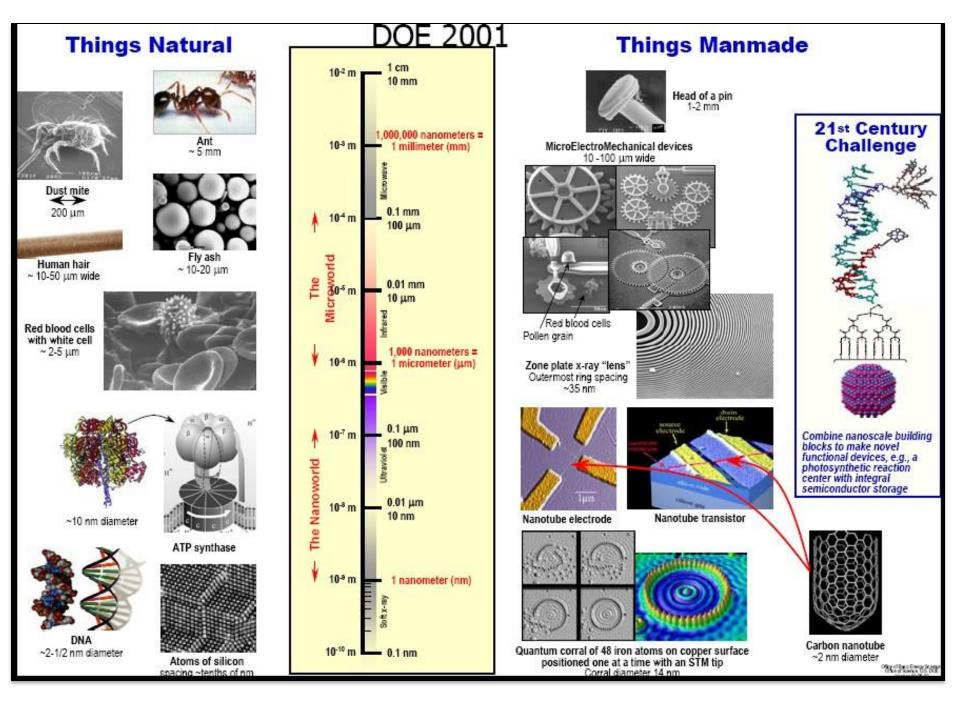
- Derives from *nanometer*, which is one-thousandth of a micrometer (micron), or 10<sup>-9</sup> of a me
- The study, manipulation and manufacture of ultra-small structures and machines made of as few as one molecule





# What is Nanoscale?






# **History of Nanotechnology**

- ~ 2000 Years Ago Sulfide nanocrystals used by Greeks and Romans to dye hair
- ~ 1000 Years Ago (Middle Ages) Gold nanoparticles of different sizes used to produce different colors in stained glass windows
- 1959 "There is plenty of room at the bottom" by R. Feynman
- 1974 "Nanotechnology" Taniguchi uses the term nanotechnology for the first time
- 1981 IBM develops Scanning Tunneling Microscope
- 1985 "Buckyball" Scientists at Rice University and University of Sussex discover  $C_{\rm 60}$
- 1986 "Engines of Creation" First book on nanotechnology by K. Eric Drexler. Atomic Force Microscope invented by Binnig, Quate and Gerbe
- **1989** IBM logo made with individual atoms
- 1991 Carbon nanotube discovered by S. lijima
- 1999 "Nanomedicine" 1st nanomedicine book by R. Freitas
- 2000 "National Nanotechnology Initiative" launched







# There's Plenty of Room at the Bottom: An Invitation to Enter a New Field of Physics

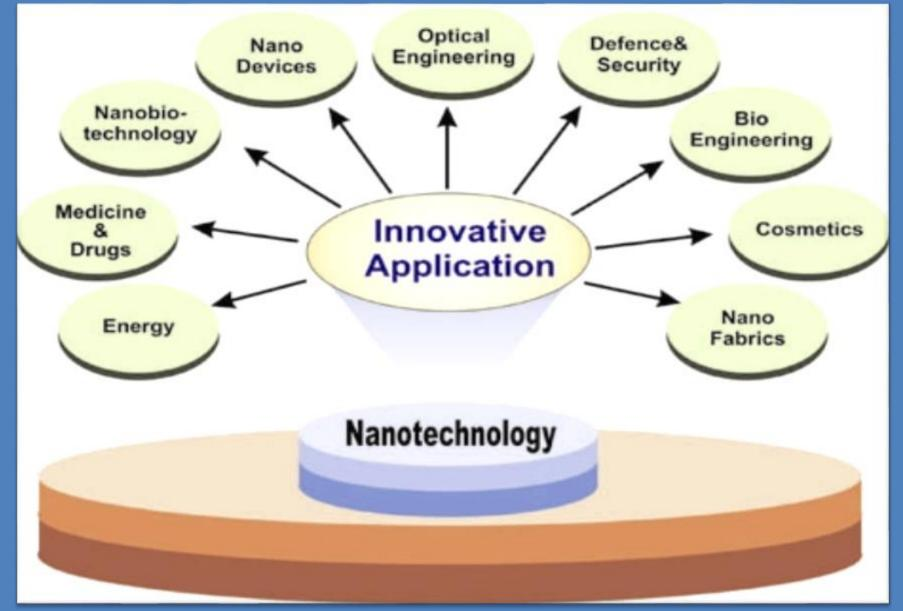


Richard Feynman Cal Tech, 1959

"People tell me about miniaturization, and how far it has progressed today. They tell me about electric motors that are the size of the nail on your small finger. And there is a device on the market, they tell me, by which you can write the Lord's Prayer on the head of a pin. But that's nothing; that's the most primitive, halting step in the direction I intend to discuss. It is a staggeringly small world that is below. In the year 2000, when they look back at this age, they will wonder why it was not until the year 1960 that anybody began seriously to move in this direction. *Why cannot we write the entire* 24 volumes of the Encyclopedia Brittanica on the head of a pin?"

This goal requires patterning at the 10 nanometer scale.

# **Application of Nanotechnology**



# Nanotechnology Applications



#### Information Technology

 Smaller, faster, more energy efficient and powerful computing and other IT-based systems





#### <u>Energy</u>

- More efficient and cost effective technologies for energy production
  - Solar cells
  - Fuel cells
  - Batteries
  - Bio fuels



#### **Medicine**

- Cancer treatment
- Bone treatment
- Drug delivery
- Appetite control
- Drug development
- Medical tools
- Diagnostic tests
- Imaging





## Consumer Goods

- Foods and beverages
  - Advanced packaging materials, sensors, and lab-on-chips for food quality testing
- Appliances and textiles
   Stain proof, water proof and wrinkle free textiles
- Household and cosmetics
  - Self-cleaning and scratch free products, paints, and better cosmetics

## Nanotechnology according to Hollywood





Nanotechnology Scientist: Willem Dafoe in Spiderman Created by Nanotechnology: The Hulk

## Nanotechnology in the Marketplace





#### Nano-Care Fabric



#### Nanoparticle Skin Cream

## Nanotube Tennis Rackets



## **Invention of the Transistor**

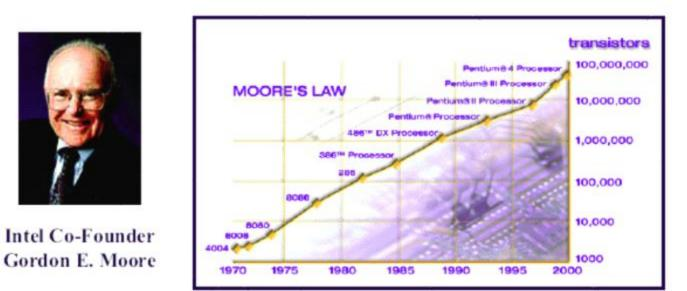
John Bardeen

#### Walter Brattain

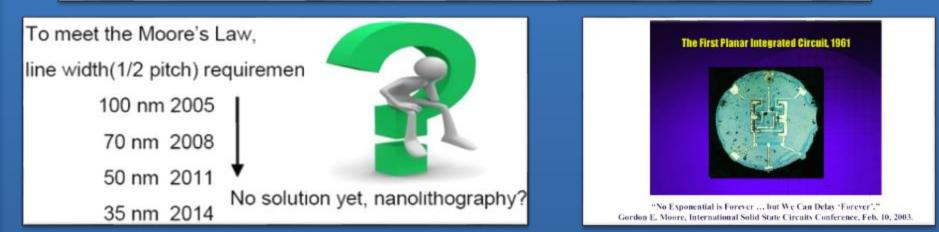
**Bell Laboratories, 1947** 

William Shockley

## **Moore's Law**





"Cramming More Components Onto Integrated Circuits" Author: Gordon E. Moore Publication: Electronics, April 19, 1965




# **NANOTECHNOLOGY & CONCRETE**

## IN CONCRETE NANO PARTICLES MAINLY USED ARE:







- NANO SILICA
- ✓ TITANIUM DIOXIDE
- ✓ CARBON-NANOTUBE (CNT)

# Introduction To Nano Materials

- Carbon Nano Tubes(CNT)
- NANO-SILICA
- TiO2
- TiO2 In Concrete:TiO2 is a white pigment and can be used as an excellent reflective coating. it is hydrophilic and therefore gives self cleaning properties to surfaces to which it is applied.

# **NANO SILICA**

NANO SILICA ADDITION TO CEMENT BASE MATERIALS CAN CONTROL THE DEGRADATION OF THE FUNDEMENTAL C-S-H (CALICIUM-**SILICATE-HYBRATE) REACTION OF CONCRETE CAUSE BY CALICIUM** LEACHING IN WATER AS WELL AS **BLOCK WATER PENETRATION AND** THEREFORE LEADS TO **IMPROVEMENTS IN DURABLITY.** 

UWHEN RELEATED TO OPC AS A RESULT THE COMPRESSIVE STRENGTH OF THE MATERIAL IS **3-6** TIMES HIGHER.







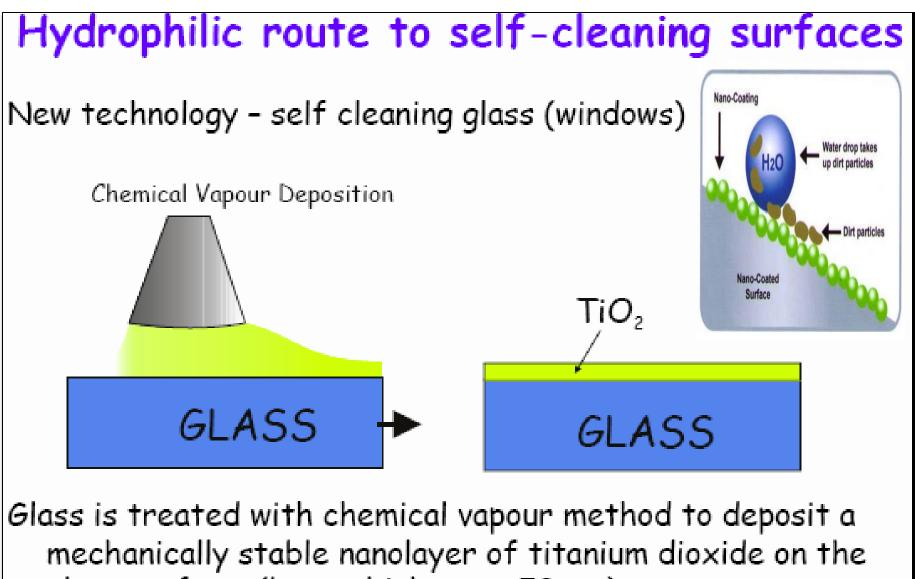


□ IT IS ANOTHER NANO PARTICAL **THAT IMPROVES CONCRETE DURABLITY, STRENGTH & IMPORTANTLY FOR** SUSTANABLITY AND REPLACING **CEMENT, HOWEVER, THE CURING PROCESS OF CONCRETE IS SLOWED BY ADDITION OF FLYASH**, **AT EARLY STAGE STRENGTHIS ALSO LOW IN COMPARISION TO** NORMAL CONCRETE. **WITH THE ADDITION OF SIO2** NANO PARTICALS ADDED TO **CONCRETE HAS SHOWN THAT THEY ALSO INCRESE STRENGTH** THAT REPLACES DENCITY IN EARLYER STAGES.

# **TITANIUM-DIOXIDE**

- ANOTHER TYPE OF NANO PARTICLE ADDED TO CONCRETE TO IMPROVE ITS PROPERTIES IS TIO2
- TIO2 IS A WHITE PIGMENT AND CAN BE USED AS AN EXCELLENT REFLECIVE COATING.
- TIO2 BREAKS DOWN ORGANIC POLLUTANTS, VOLATILE ORGANIC COMPONDS, BACTERIAL MEMBRANE'S THROUGH POWERFUL CATALYTIC RECTIONS.
- ADDITIONALLY IT IS HYDRO PHILIC AND THEREFORE GIVES
   SELF CLEANING PROPERTIES TO SURFACE TO WHICH IT IS
   A PLANE.





glass surface. (layer thickness ~50 nm)

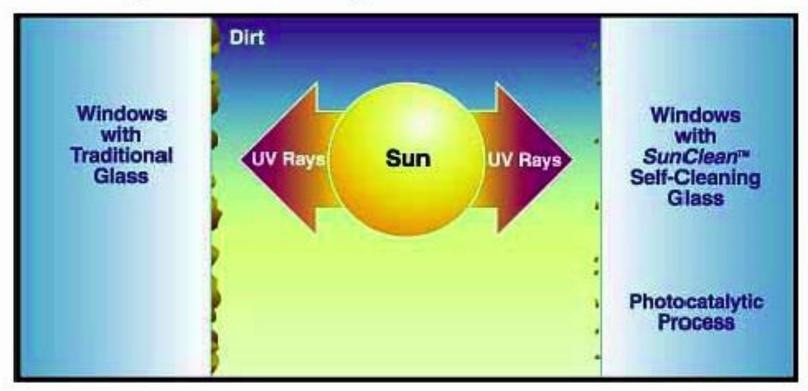
- Unusual properties.

## Pilkington Activ® glass <u>www.pilkington.com</u>

- TiO<sub>2</sub> coating is bonded permanently to the surface of the glass on-line during manufacture of the glass. The overall thickness of the coating, which has several distinct chemical layers, is around 50 nm and is virtually indistinguishable in appearance compared to standard glass.
- TiO<sub>2</sub> has a catalytic function to oxidize organic based dirt on the glass surface
- Water drops on the TiO2 coating has nearly zero contact angle and spread by forming of a stable aqueous film
- Oxidized organic material and dust particles are carried away by the film flow (on vertical glass surface).


## Self-cleaning window - how does it work ?

 PHOTOCATALYTIC PROCESS: The nanolayer of titanium dioxide (TiO<sub>2</sub>) on the glass surface is activated by ultraviolet light (UV) from the sun. In the presence of oxygen from the atmosphere it oxidises the organic dirt deposited on the glass surface.



## Self-cleaning window - how does it work ?

2) HYDROPHILIC PROCESS: The coating also has a hydrophilic property that makes water droplets spread out, or sheet, across the surface of the glass. When rain or a light spray of water hits the window, the water carries away the loosened dirt. This sheeting action also helps the window dry quickly with minimal spotting.




## WATER REPELLENT PROCESS

## Water Droplet



Water Droplet





Smart air-cleaning paints (ecopaints)

Paint base: polysiloxane, a silicon-based polymer

Additives embedded in the polysiloxane:

TiO<sub>2</sub> nanoparticles (30 nm in diameter) CaCO<sub>3</sub> nanoparticles

Nanoparticles of such size do not scatter light – hence the paint is clear (other pigments can be added).

<u>Important</u>: The polysiloxane base is porous enough to allow NOx to diffuse though it and adhere to the titanium dioxide particles.

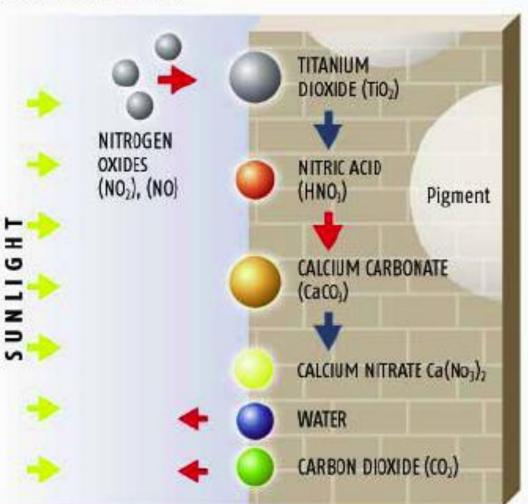
# Smart air-cleaning paints (ecopaints)

## PAINT REACTION

#### Capturing energy from sunlight to neutralise pollution

Titanium dioxide particles absorb energy from UV in sunlight. Nitrogen oxides adsorbed onto the particles are converted to nitric acid

The acid then reacts with calcium carbonate, locking the NOx gases up in calcium nitrate, releasing (O<sub>2</sub> and water





# Nanotechnology and Steel

 Fatigue is a significant issue that can lead to failure of steel subject to cyclic loading, such as in bridges or towers. This can happen at stresses significantly lower than the yield stress of the material



# SANDVIK ANOFLEX



 STEEL HAS BEEN WIDELY AVAILABLE SINCE THE SECOND INDUSTRIAL REVOLUTOIN IN LATE PART OF 19<sup>TH</sup> AND EARLY PART OF THE 20<sup>TH</sup> CENTUARY HAS PLAYED A MAJOR PART IN THE CONSTRUCTIN SINCE THAT TIME.

✓ WELDS

IT MAINLY DEALS WITH .....
 FATIGUE
 CABLES
 JOINTS



## > IT IS A SIGNIFICANT ISSUE THAT CAN LEAD TO THE STRUCTURAL FAILURE OF STEEL SUBJECT TO CYCLIC LOADING.

STRESS RISERS ARE RESPONSIBLE FOR INICIATING CRACKS FROM WHICH FATIGUE FAILURE RESULTS THAT THE ADDITION OF COPPER NANO PARTICALS REDUCES THE SURFACE ROUGHNESS OF STEEL WHICH THEN LIMITS TO THE NUMBER OF STRESS RISES HENCE FATIGUE CRACKING

# **CABLES, JOINTS & WELDS**

- <u>CABLE</u>: THE REFINEMENT OF THE PHASE OF STEEL TO ANANO SIZE HAS PRODUCED STRONGER CABLES HIGH STRENGH STEEL CABLES BEING USED IN CAR TYRES ARE USED IN BRIDGE CONSTRUCTION AND PRE CASTING CONCRETE.
- JOINTS: HIGH -RISE STRUCTURE REQUIRE HIGH STRENGTH JOINTS THIS INTURN LEADS TO NEED FOR HIGH STRENGH BOLTS WHICH ARE GENERALLY GONE THROUGH QUENCHING AND TEMPERING MARTENSITE.

## NANOTECHNOLOGY & FIRE PROTECTION

NANO CEMENT HAS THE POTENTIAL TO **CREATE A NEW PARADIGM IN THIS AREA** CAN BE USED AS TOUGH, DURABLE HIGH **TEMPARATURE COATING THIS IS ACHIVED BY MIXING CNT'S WHICH CEMENT MATERIAL TO** FABRICATE FIBER COMPOSITES WHICH **RESULTS OUTSTANDING PERFORMANCES POLY PROPOLINE ALSO ARE BEING CONSIDER AS THE METAL OF INCREASING** FIRE RESISTANCE AND THIS IS CHEAPER **OPTION THAN CONVENTIONAL** 

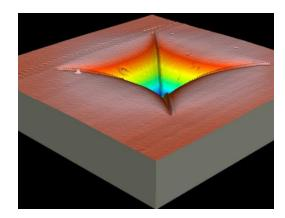
 NANO CEMENT HAS THE POTENTIAL TO CREATE A NEW PARADIGM IN THIS AREA CAN BE USED AS TOUGH, DURABLE HIGH TEMPARATURE COATING THIS IS ACHIVED BY MIXING CNT'S WHICH CEMENT MATERIAL TO FABRICATE FIBER COMPOSITES WHICH RESULTS OUTSTANDING PERFORMANCES.

 POLY PROPOLINE ALSO ARE BEING CONSIDER AS THE METAL OF INCREASING FIRE RESISTANCE AND THIS IS CHEAPER OPTION THAN CONVENTIONAL

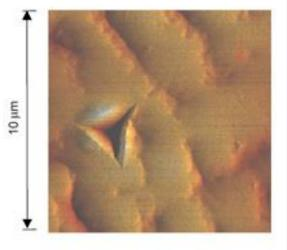
## **Fire Protection and Detection**

- Fire resistance of steel structures is often provided by a coating produced by a spray-on cementitious process. Current portland cement based coatings are not popular because they need to be thick, tend to be brittle and polymer additions are needed to improve adhesion.
- Nano-cement can be used as a tough, durable, high temperature coating. Achieved by the mixing of carbon nanotubes (CNT's) with the cementious material to fabricate fibre composites that can inherit some of the properties of the nanotubes such as strength.
- Polypropylene fibres also are being considered as a method of increasing fire resistance and this is a cheaper option than conventional insulation.

## **Introduction to the Nano-Indentation Tester**



Nano-Indentation Tester is a high precision instrument for the determination of the nano mechanical properties of thin films, coatings and substrates.



With a Nano-Indentation Tester you can quickly determine properties such as hardness and Young's modulus on almost any type of material - soft, hard, brittle or ductile.

## **General Applications Nano-Indentation Tester**

## •Semiconductor Technology

Passivation Layers
Metallization
Bond Pads

## Mass Storage

 Protective coatings on magnetic disks
 Magnetic coatings on disk substrates
 Protective coatings on CD's

## Optical Components

Contact lenses
Eye glass lenses
Fibre Optics
Optical scratch-resistant coatings

## •Decorative coatings

Evaporated metal coatings

#### •Wear Resistant Coatings

TiN, TiCCutting Tools

#### Pharmacological

- Tablets and pillsImplants
- oBiological tissue


## Automotive

Paints and polymers
Varnishes and finishes
Windows

## •General Engineering

Rubber resistance
Touch screens
MEMS

## **SNOM / AFM probes**

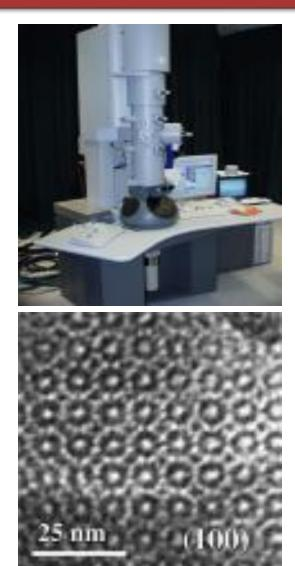


- Cantilever and probe made of Si<sub>3</sub>Ni<sub>4</sub>
- Square pyramidal shape with apex radius around 10-50 nm
- Cantilever length : 50-500µm
- Spring constant ~0.1 0.7 N/m
- Used both in air and liquid for contact
- Used in liquid for tapping




#### **Transmission Electron Microscope (TEM)**

- Uses high-energy electron beam to probe material with thickness < 100 nm.</li>
- Some electrons are absorbed or bounced off object; some pass through the object and make magnified images
- Digital camera records images.



## **Scanning Tunneling Microscope (STM)**


- Uses nanosized probe to scan objects and materials
- Uses tunneling to detect surface and creates a map of surface
- Rate of electrons that tunnel from probe to surface related to distance between probe and surface



12 nanometer gold clusters of particles look red

## **Computer Circuits**

- Computer circuits are small pieces of semiconducting material containing an electronic circuit.
- Most commonly used in computers
- Consists of as many as millions of transistors.





Nanotechnology is applied to the reduction in the size of these computer circuits!!!  In the computer world, nanotechnology is important to the development of small computer circuits that can reduced the size of computers.





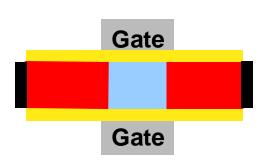
#### Molecular Nanoelectronics: From Hamiltonians to Circuits



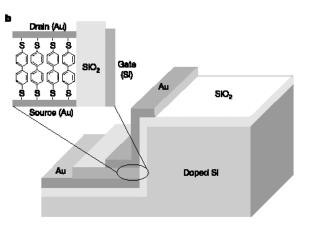


#### CNTFET

Bachtold, et al., Science, Nov. 2001

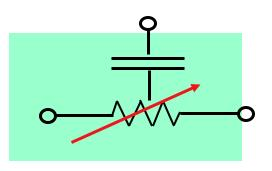


#### mesoscale devices



#### SAMFET

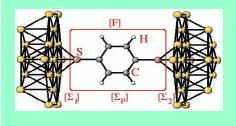
Schön, et al., Nature,**413**,713,2001



circuit models

#### MOSFET


#### atomic/molecular




## Nanoscale Materials

#### **Nanowires and Nanotubes**

- Lateral dimension: 1 100 nm
- Nanowires and nanotubes exhibit novel physical, electronic and optical properties due to
  - Two dimensional quantum confinement
  - Structural one dimensionality
  - High surface to volume ratio
- Potential application in wide range of nanodevices and systems
  - Nanoscale sensors and actuators
  - Photovoltaic devices solar cells
  - Transistors, diodes and LASERs

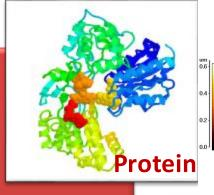


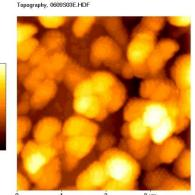


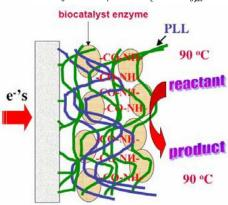
Nanowire Solar Cell: The nanowires create a surface that is able to absorb more sunlight than a flat surface – McMaster Univ., 2008

#### **Bio-nanomaterials**

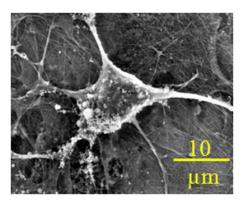
- 1) Biological materials utilized nanotechnology
  - Proteins, enzymes, DNA, RNA, peptides
- 2) Synthetic nanomaterials utilized in biomedical applications
  - Polymers, porous silicon, carbon nanotubes



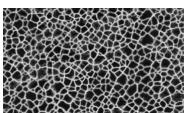




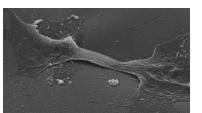
Cross-linked enzymes used as catalyst – Univ. of Connecticut, Storrs, 2007



Bone cell on porous silicon – Univ. of Rochester, 2007



Porous silicon (PSi)



Human cell on PSi

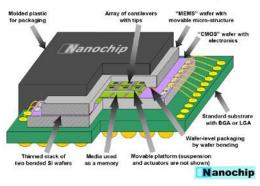


## Nanoscale Devices and Integrated Nanosystems

#### **Nanochip**

- Currently available microprocessors use resolutions as small as 32 nm
- Houses up to a billion transistors in a single chip
- MEMS based nanochips have future capability of 2 nm cell leading to 1TB memory per chip

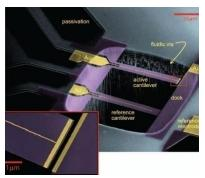
#### Structure of MEMS-based Advanced Memory Device



A MEMS based nanochip – Nanochip Inc., 2006

#### Nanoelectromechanical System (NEMS) Sensors

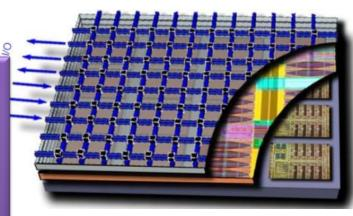
- NEMS technology enables creation of ultra small and highly sensitive sensors for various applications
- The NEMS force sensor shown in the figure is applicable in pathogenic bacteria detection



A NEMS bacteria sensor – Nano Lett., 2006, DOI: 10.1021/nl060275y

#### Nanophotonic Systems

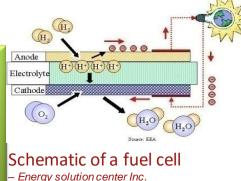
- Nanophotonic systems work with light signals vs. electrical signals in electronic systems
- Enable parallel processing that means higher computing capability in a smaller chip
- Enable realization of optical systems on semiconductor chip



A silicon processor featuring on-chip nanophotonic network – *IBM Corp., 2008* 

#### Fuel Cells

- Fuel cells use hydrogen and air as fuels and produce water as by product
- The technology uses a nanomaterial membrane to produce electricity






500 W fuel cell – H2economy.com

#### Lab on Chip

- A lab on chip integrates one or more laboratory operation on a single chip
- Provides fast result and easy operation
- Applications: Biochemical analysis (DNA/protein/cell analysis) and biodefense

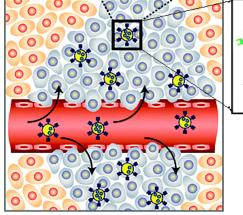


Lab on chip gene analysis device - IBN Singapore, 2008

#### Drug Delivery Systems

Impact of nanotechnology on drug delivery systems:

- Targeted drug delivery
- Improved delivery of poorly water soluble drugs
- Co-delivery of two or more drugs
- Imaging of drug delivery sites using imaging modalities






Active tumor targeting

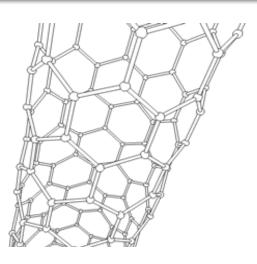
Targeted drug delivery – ACS Nano 2009, DOI: 10.1021/nn900002m

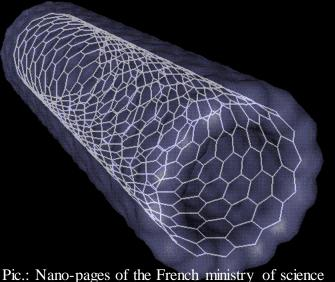
## Carbon Nanotube (CNT)

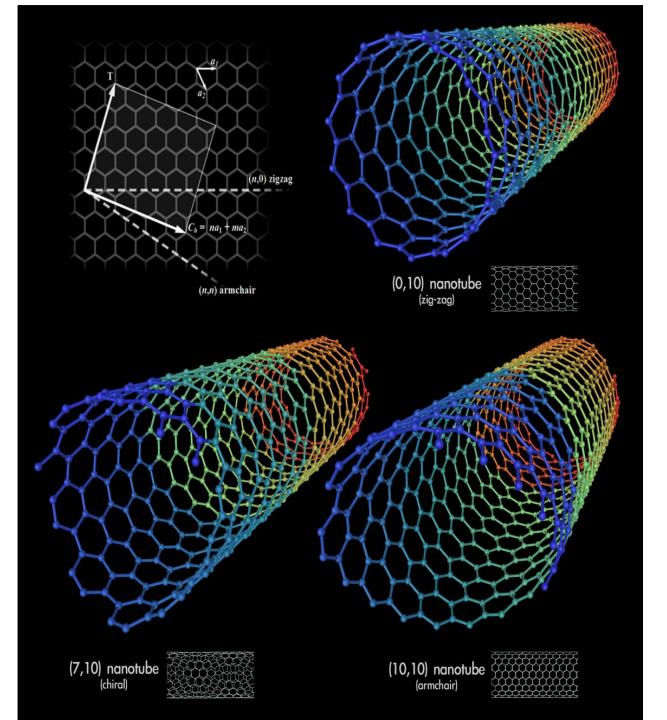
- The addition of small amounts (1% wt) of CNT's can improve the mechanical properties of samples consisting of the main portland cement phase and water.
- Oxidized multi-walled nanotubes (MWNT's) show the best improvements both in compressive strength (+25 N/mm<sup>2</sup>) and flexural strength (+8 N/mm<sup>2</sup>) compared to the reference samples without the reinforcement



SEM images. Diameter range: 5nm - 15 nm







## **Carbon Nanotubes Properties**

**Everything changes at nanometer scale!** 

#### **Physical properties**

Mechanical	strength, toughness
Chemical	bonding, reactivity
Thermal	insulators, conductors
Electrical	conductivity
Optical	absorption, reflectivity

#### **Applications**

high strength low weight composites

> chemical and biological sensors and receptors

high power or high temperature application

**Microelectronics** 


high bandwidth fibers or waveguides

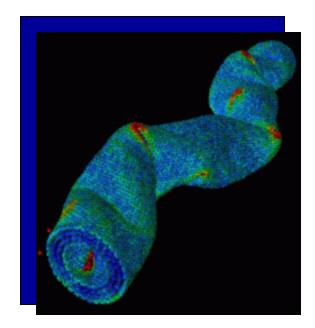
## **Carbon Nanaotubes Properties**

The strongest and most flexible molecular material because of C-C covalent bonding

Young's modulus of over 1 TPa vs. 70 GPa for Aluminum, 700 GPA for C-fiber

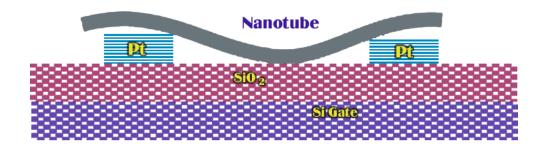
Maximum strain ~10% much higher than any material

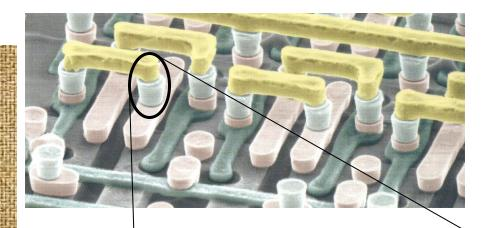





## **CNT Application: Electronics**

## Diodes and transistors for Computing Capacitors Data Storage Field emitters for instrumentation Flat panel displays







#### Copper, Vanadium & Molybdenum nanoparticles

- Stress risers are responsible for cracks. Copper nanoparticles reduces the surface unevenness of steel which then limits the number of stress risers and hence fatigue cracking.
- The microstructures of high strength bolts consist of tempered martensite. When the tensile strength of tempered martensite steel exceeds 1,200 MPa even a very small amount of hydrogen embrittles the grain boundaries and the steel material may fail during use. This is called delayed fracture.
- The highest strength has long been limited to somewhere around 1,000 to 1,200 MPa. Research work on vanadium and molybdenum nanoparticles has shown that they improve the delayed fracture problems associated with high strength bolts.

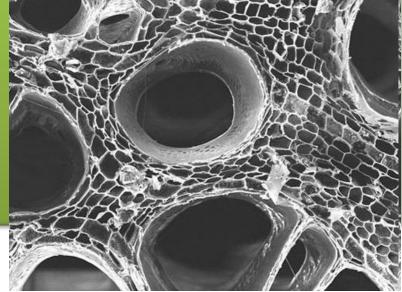
## Nanoparticles and Welds

- Welds and the Heat Affected Zone (HAZ) adjacent to welds can be brittle and fail without warning when subjected to sudden dynamic loading, and weld toughness is a significant issue especially in zones of high seismic activity.
- The addition of nanoparticles of magnesium and calcium makes the HAZ grains finer (about 1/5th the size of conventional material) in plate steel and this leads to an increase in weld toughness.



## Nanotechnology and Wood

 Wood is composed of "nanofibrils"; namely, lignocellulosic (woody tissue) elements which are twice as strong as steel. Harvesting these nanofibrils would lead to a new paradigm in sustainable construction as both the production and use would be part of a renewable cycle.



Picture: University of Utah

## **Reducing Solar Gain**

- Thin film coatings, spectrally sensitive surface applications, filter out unwanted infrared frequencies of light (which heat up a room) and reduce the heat gain in buildings.
- Thermochromic technologies react to temperature and provide thermal insulation to give protection from heating at the same time as maintaining adequate lighting.
- Photochromic technologies react to changes in light intensity by increasing absorption.
- Electrochromic coatings react to changes in applied voltage by using a tungsten oxide layer; become more opaque at the touch of a button.

#### Nanotechnology and Coatings

Chemical Vapour Deposition (CVD), Dip, Meniscus, Spray and Plasma Coating produce a layer which is bound to the base material to produce a surface of the desired protective or functional properties.

Research is being carried out through experiment and modelling of coatings and the one of the goals is the endowment of self healing capabilities through a process of "self-assembly".

Applied to paints and insulating properties, produced by the addition of nano-sized cells, pores and particles, giving very limited paths for thermal conduction (R values are double those for insulating foam), are currently available. This type of paint is used, at present, for corrosion protection under insulation since it is hydrophobic and repels water from the metal pipe and can also protect metal from salt water attack.

## Nanotechnology and Coatings

- Chemical Vapour Deposition (CVD), Dip, Meniscus, Spray and Plasma Coating produce a layer which is bound to the base material to produce a surface of the desired protective or functional properties.
- Research is being carried out through experiment and modelling of coatings and the one of the goals is the endowment of self healing capabilities through a process of "self-assembly".
- Applied to paints and insulating properties, produced by the addition of nano-sized cells, pores and particles, giving very limited paths for thermal conduction (R values are double those for insulating foam), are currently available. This type of paint is used, at present, for corrosion protection under insulation since it is hydrophobic and repels water from the metal pipe and can also protect metal from salt water attack.

#### Nanotechnology and Stone Products

- In these materials it is common to use resins for reinforcing purposes in order to avoid breakage problems, however, these resin treatments can affect the aesthetics and the adhesion to substrates.
- Nanoparticle based systems can provide better adhesion and transparency than conventional techniques.
- In addition to the self-cleaning coatings mentioned above for glazing, TiO2 nanoparticles are being put to use as a coating material on roadways in tests around the world.
- The TiO2 coating captures and breaks down organic and inorganic air pollutants by a photocatalytic process (a coating of 7000m<sup>2</sup> of road in Milan gave a 60% reduction in nitrous oxides). This research opens up the intriguing possibility of putting roads to good environmental use.

#### Nanotechnology in Sustainability & Environment

- Sustainability: "the ability to provide for the needs of the world's current population without damaging the ability of future generations to provide for themselves".
- A key aspect of sustainability is conservation through the efficient use of the resources that are tied up in the already built environment. As existing stock increases so will the need for effective maintenance and significant benefits will be offered by a realistic assessment of material lifetimes.
- A key aspect of sustainability is the efficient use of energy. over 40% of total energy produced is consumed by buildings



Picture: Sthelens.gov.uk

## Insulation

- Micro and nanoporous aerogel materials are very good candidates for being core materials of vacuum insulation panels but they are sensitive to moisture which is not acceptable.
- Work by Aspen Aerogels has produced an ultra-thin wall insulation which uses a nanoporous aerogel structure which is hydrophobic and repels water so it is mould free. Another intriguing application of aerogels is silica based products for transparent insulation, which leads to the possibility of super-insulating windows.
- Micro or Nano Electomechanical Systems (MEMS or NEMS) also offer the possibility of monitoring and controlling the internal environment of buildings (through a potentially integrated network). This could lead to energy savings much in the way that current motion detectors switch on light only when needed.

## **Cement Manufacture**

- Stearic acid (a natural, saturated vegetable oil) can be added to the grinding process to reduce this energy use required to grind clinker into cement.\*
- Increases cement fineness without a loss of strength, by retarding the caking and agglomeration of the cement during grinding. Unsaturated oil however reduces strength due to the

oxidation of double carbon

bonds in the unsaturated fats

by available water.\*

\*European Nanotechnology Gateway -<u>Nanotechnology and Construction Report (2006)</u>





Clean water has been one of the great leaps forward in public health provided by civil engineering and nanotechnology is being used to further this advance.

 Iron nanoparticles, which have a high surface area and high reactivity are being used to transform and detoxify chlorinated hydrocarbons (some of which are carcinogens) in groundwater.\*

 These nano-materials also have the potential to transform heavy metals such as soluble lead and mercury to insoluble forms, thus limiting their transport and contamination.\*

\*European Nanotechnology Gateway -Nanotechnology and Construction Report (2006)





- Energy Production
  - Clean, less expensive sources enabled by novel nanomaterials and processes
- **Energy Utilization** 
  - High efficiency and durable home and industrial lighting
  - Solid state lighting can reduce total electricity consumption by 10% and cut carbon emission by the equivalent of 28 million tons/year (Source: Al Romig, Sandia Lab)




 Materials of construction sensing changing conditions and in response, altering their inner structure

## Benefits of Nanotechnology in Transportation

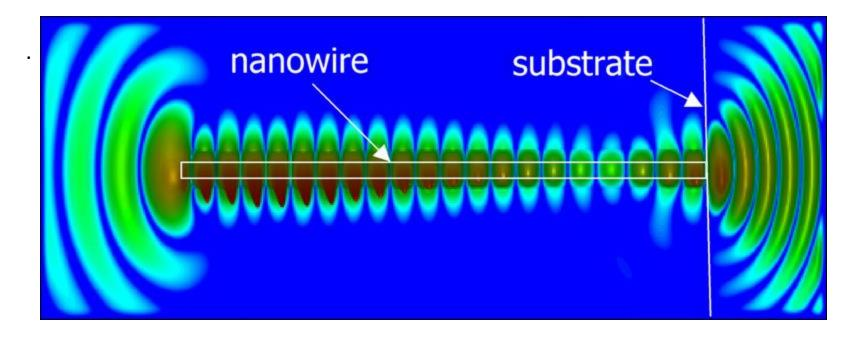
- Thermal barrier and wear resistant coatings
- High strength, light weight composites for increasing fuel efficiency
- High temperature sensors for 'under the hood'
  - Improved displays
    - **Battery technology**
    - Wear-resistant tires
- Automated highways





#### **Carbon Nanotubes**

## Nanolasers



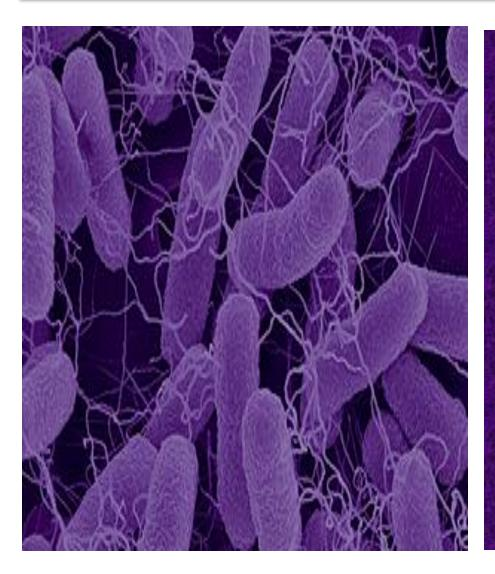
Light emission from a semiconductor nanowire typically 10-100 nanometers wide and a few micrometers long-functions as a laser. Lasers made from arrays of these wires have many potential applications in communications and sensing

#### **Nanotechnology in Food Industry**

A microscopic biological sensor that detects Salmonella bacteria in lab tests has been developed by an Agricultural **Research Service (ARS)** scientist and university colleagues. The sensor could be adapted to detect other food borne pathogens as well.



#### **Stopping Bacterial Infections Without Antibiotics**



Nanoengineering could prevent bacterial infections using tiny biochemical machines nanofactories that can confuse bacteria and stop them from spreading, without the use of antibiotics

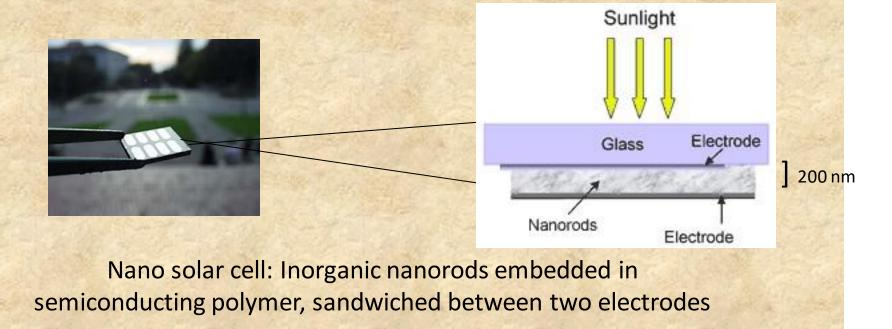
#### **PRIORITY AREAS on Nanomedicine**

- DNA Vaccines for parasitic, bacterial and viral diseases
- Oral and pulmonary routes for systemic delivery of proteins and peptides
- Nanotechnology in Tissue Engineering

## **Environment: Nano Solar Cells**

 Nano solar cells mixed in plastic could be painted on buses, roofs, and clothing

 Solar becomes a cheap energy alternative!



Source: http://www.berkeley.edu/news/media/releases/2002/03/28\_solar.html

## Nanomedicine

Nanomedicine is the application of nanotechnology in medicine, including to cure diseases and repair damaged tissues such as bone, muscle, and nerve <u>Key Goals for Nanomedicine</u>

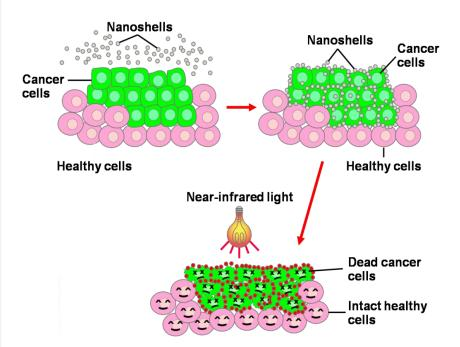
-To develop cure for traditionally incurable diseases (e.g. cancer) through the utilization of nanotechnology

-To provide more effective cure with fewer side effects by means of targeted drug delivery systems

## Nanotechnology in Health Care

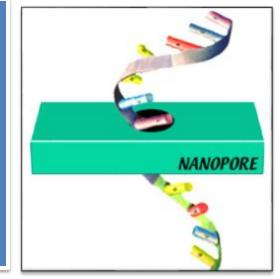
#### Thermal ablation of cancer cells

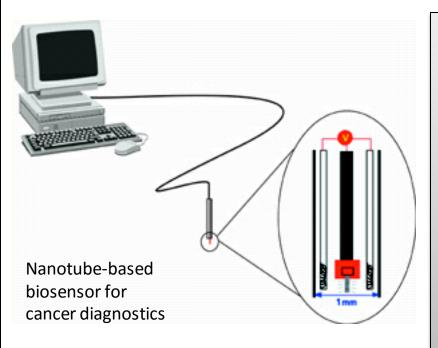
- Nanoshells have metallic outer layer and silica core
- Selectively attracted to cancer shells either through a phenomena called enhanced permeation retention or due to some molecules coated on the shells
- The nanoshells are heated with an external energy source killing the cancer cells



Thermal ablation of cancer cells assisted by nanoshells coated with metallic layer and an external energy source – National Cancer Institute • Expanding ability to characterize genetic makeup will revolutionize the specificity of diagnostics and therapeutics -Nanodevices can make gene sequencing more efficient

• Effective and less expensive health care using remote and in-vivo devices






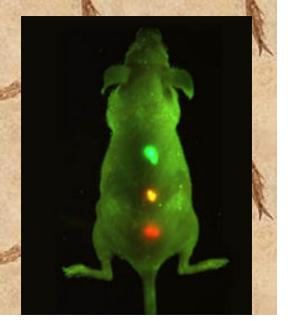
- New formulations and routes for drug delivery, optimal drug usage
- More durable, rejection-resistant artificial tissues and organs
- Sensors for early detection and prevention

## **Detecting Diseases Earlier**

# Quantum dots glow in UV light Injected in mice, collect in tumors Could locate as few as 10 to 100 cancer cells



Quantum Dots: Nanometer-sized crystals that contain free electrons and emit photons when submitted to UV light



Early tumor detection, studied in mice

Sources: http://vortex.tn.tudelft.nl/grkouwen/qdotsite.html http://www.whitaker.org/news/nie2.html

#### **Growing Tissue to Repair Hearts**

- Growing cardiac muscle tissue is an area of current research
  - Grown in the lab now, but the fibers grow in random directions
  - With the help of nanofiber filaments, it grows in an orderly way
- Could be used to replace worn out or damaged heart tissue



#### Cardiac tissue grown with the help of nanofiber filaments

Source:

http://www.washington.edu/admin/finmgmt/annrpt/ mcdevitt.htm

## Making Repairs to the Body

Nanorobots are imaginary, but nanosized delivery systems could...


 Break apart kidney stones, clear plaque from blood vessels, ferry drugs to tumor cells Acoustic relay attached to an onboard computer sends and receives ultrasound to communicate with medical team

Sensors and ...... manipulators detect illnesses and perform cellby-cell surgery Pumps remove toxins from the body and dispense drugs

• Outer shell made of strong, chemically inert diamond

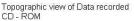
Source: http://www.genomenewsnetwork.org/articles/2004/08/19/nanorobots.php


## **CD Technology:**



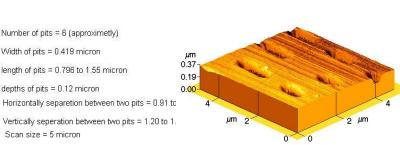
Number of pits = 4 (approximetly) Width of pits = 0.442 to 0.539 micror um 0.39 Length of pits = 1.20 to 2.38 micron 0.20-Depth of pits = 0.2 micron 0.00 Seperation between two pits: horizontally = 1.25 to 1.43 r vertically = 1.36 micron Scan size = 5 micron

Scan size = 5 micron





Topographic view of audio recoreded CD - ROM




0 0 3 Dimensional view of Data recorded CD - ROM

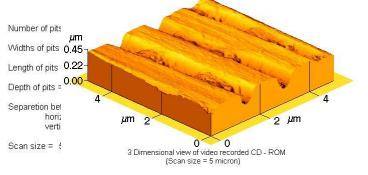
(Scan size = 5 micron)

µm 2

Fig. 3-Dimensional view of audio recorded CD

2 µm






- Current CD and DVD media have storage scale in micrometers
  - New nanomedia (made when gold selfassembles into strips on silicon) has a storage scale in nanometers

Topographic view of video recorded CD-ROM

## Challenges facing Nanotechnology

- Lots of nanoscience now, some nice nanotechnology; more emphasis on technology development and participation from engineering communities are needed
- People do not buy technology; they buy products
  - Robust product development is critical to realize the potential
  - Early and periodic wins, a must to keep investor confidence high Source: UC Berkeley
- Recognition of nano-micro-macro hierarchy in product development



 Given the long term nature of the technology and payoffs in terms of job creation and economic returns,

• Venture community behavior will determine the fate

- Lack of patience will hurt the startup activities
- Indiscriminate investment

• Educating future generation scientists and engineers

